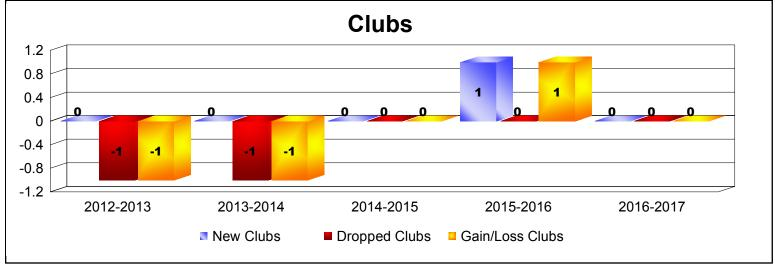
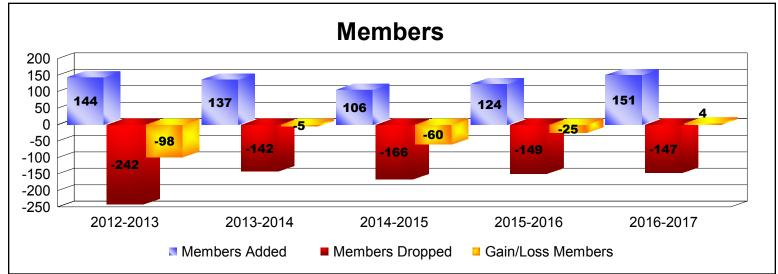
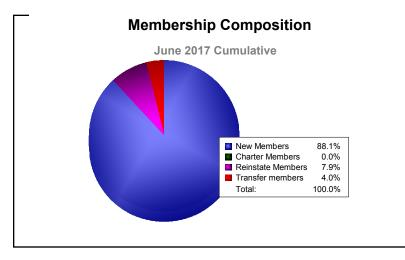
District 110AZ

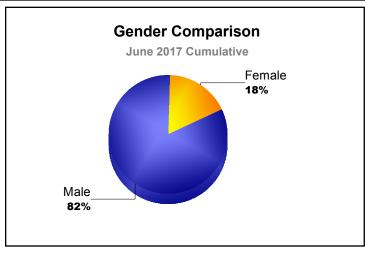
As of June 2017 Cumulative

Year	New Clubs	Dropped Clubs	Gain/ Loss Clubs	New Members	Charter Members	Reinstate Members	Transfer Members	Total Member Added	Total Members Dropped	Gain/ Loss Members
2012-2013	0	-1	-1	132	0	8	4	144	-242	-98
2013-2014	0	-1	-1	132	0	4	1	137	-142	-5
2014-2015	0	0	0	95	0	8	3	106	-166	-60
2015-2016	1	0	1	89	20	14	1	124	-149	-25
2016-2017	0	0	0	133	0	12	6	151	-147	4
Average	0	0	0	116	4	9	3	132	-169	-37









MBR0065 Page 1 of 1 7/21/2017 12:49:40PM